

QUIET CEILING DESIGN HIGH LUMEN RECESSED DOWNLIGHT

Housing

Aperture : Ø4.3" | Oversize Trim : 5.3" | Maximum Ceiling Thickness : 2" Opening of Mounting Frame : 4.7" to 5.1" | Height : 8" | Weight : 7 lbs

Material

Housing: Extruded Aluminum
Reflector: Flow Forming Aluminum

Power Input

20W, 40W | 120V, 277V

Lumen Output

1,950lm (20W), 3,710 lm (40W)

Dimming

Superior 0-10V : Dims to 1% DMX : High resolution dims to 0.1%

DALI: Dims to 10%

Color Quality

CRI 85

Rated Life

> 60,000 Hours (L70)

Finish





Black

Color Temperature



ColorFlip™ Tunable White 2700K ↔ 6500K

Optics





45°

Warranty

5 Year limited warranty

Listing





Precision Engineered For High Performance.

4-inch aperture high lumen recessed downlight utilizing Meteor Lighting's proprietary ColorFlipTM Tunable White solution, that results in superior efficacy and heat management.

This product is compatible with all existing 0-10V and DMX control systems. Bringing human centric lighting to your spaces.











SPECIFICATION SHEET / RETROFIT - TUNABLE WHITE





SPECIFIC	ATION				
PROJECT NAME			DATE	DATE	
CATALOG #			QUAN	ITITY	
RS4R	MODEL	REV 4 RETROFIT			
	WATTAGE	20 20W	40 40W		
TNW	CCT/CRI	TNW 2700K-6500K			
	VOLTAGE	120 120V	277 277V		
	DIMMING	SPV Superior 0-10V dims to 1%	DMX DMX dims to 0.1% (XLR Sockets) DMX(RJ45) DMX dims (RJ45 Soc		DMX dims to 0.1% (RJ45 Sockets)
DIMMING		DALI DALI dims to 10%	(in 19 doc		(16 15 Society)
	BEAM ANGLE	45 45°	55 55°		
	FINISH*	BLK Black	WHT White		

^{*} Finish indicates trim only, with standard matte silver reflector.



REV 4 QUIET CEILING DESIGN HIGH LUMEN RECESSED DOWNLIGHT



TECHNICAL DETAILS

Electrical

- · 1,950lm (20W)
- · 3,710 lm (40W)
- Power Input: 120V or 277V
- · Operating Temperature: -20°F~104°F
- · Surge Protection: Built-in is 4KV
- · Power Factor Greater than 0.9

LED Features

- ColorFlip™ Tunable White 2700K ↔ 6500K
- · CRI 85
- · Long lasting LED luminaire tested under TM21 lumen maintenance L70 @ 60,000 Hrs

Optics

- · Flow Forming Aluminum Reflector
- · Beam Angle: 45°, 55°

Advanced Dimming

- Proprietary VX Driver $^{\text{TM}}$ is incorporated to all dimming options for video flicker-free lighting
- Superior 0-10V: Dims to 1%
- · DMX: High resolution dims to 0.1% (Supports ANSI E1.20 RDM protocol)
- DALI: Dims to 10%

Retrofit Housing

· Aperture : Ø4.3" · Height: 8" · Weight: 7 lbs

· Material: High Pressure Aluminum

· Non-IC Rated, insulation must be kept >1ft from housing

· Oversize Trim: 5.3"

- · Opening of Mounting Frame: 4.7" to 5.1" Max
- · Maximum Ceiling Thickness: 2"
- · Tool-less top access allows service from above and below
- · Light engine, optics, and driver(s) accessible from below ceilina

Warranty

· 5-year limited warranty

Listing

- · ETL Damp Location Listed
- · FCC

PERFORMANCE SUMMARY*

ColorFlip™	2700K	3000K	3500K	4000K	4500K	5000K	5700K	6500K
DMX CCT Signal (%)	0%	10%	25%	45%	60%	70%	85%	100%
0-10V CCT Voltage	0	1	2.5	4.5	6	7	8.5	10
20W	1,590lm	1,710lm	1,820lm	1,950lm	1,930lm	1,890lm	1,860lm	1,840lm
40W	3,010lm	3,240lm	3,470lm	3,710lm	3,650lm	3,600lm	3,550lm	3,500lm
CRI	85	86	87	88	88	87	86	85

^{*}Beam Angle: 55° * Tolerance ±8%

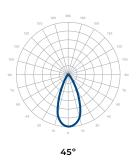
SPECIFICATION SHEET / RETROFIT - TUNABLE WHITE

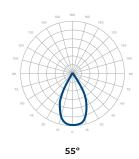




PHOTOMETRICS

Below is a typical photometric representation of the Rev 4 fixture. Please download IES files to ensure exact photometric value.





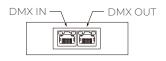
DMX REQUIREMENTS

The Rev 4 Tunable White fixture with DMX unit has **two channels** per fixture (1 to control intensity, 1 to control color). When placing an order, please indicate DMX address. (The DMX address will be listed on the back of the fixture). Do not connect more than 32 fixtures per DMX daisy chain.

DMX Address					
Fixture	Intensity Control (ex. X)	Color Control (ex. X+1)			
#1	1	2			
#2	3	4			
#3	5	6			

The fixture can be connected with RJ45 or XLR sockets. DMX cables **are not** included; please refer to compatible DMX cabling list for more information. The final fixture on each daisy chain should be terminated by the use of a DMX terminator purchased from a 3rd party or from Meteor.

CONNECTION	ECTION RJ45 (CAT5e)	
Common	WHITE/BROWN(PIN7) & BROWN (PIN 8)	PIN 1
Signal -	ORANGE (PIN 2)	PIN 2
Signal +	WHITE/ORANGE (PIN 1)	PIN 3
Spare	-	PIN 4
Spare	-	PIN 5



RJ45 Sockets





XLR Sockets

SPECIFICATION SHEET / RETROFIT - TUNABLE WHITE





COMPATIBLE DMX CABLING LIST

DMX uses a cable consisting of two twisted pairs plus a shield to carry data. The cable must be specifically impedance matched for the digital DMX signal, meaning that microphone cable or other non-rated cable **must not be used to carry DMX**. Network cable (Cat5, 5e or 6 cable) may be used to carry DMX in an installation; however special consideration must be given to shielding and termination. Under no circumstances should solid core cable like Cat5 be terminated into a screw down connector.

Meteor recommends the use of Belden 9729 or Belden 9841 for DMX installation. Belden 9729/9841 is a two pair cable, which allows for a spare pair for 'out and back' type terminations if needed.

DIMENSIONS

